## **NOBLE STREET CHTR CRIMSON**

# MY VOICE, MY SCHOOL Parent/Guardian Survey 2014 Report

### **HOW TO READ THIS REPORT**

## Scale Color Codes (e.g. dark green ="Completely") Each unit approx 5% I have opportunities to participate in making decisions that affect the whole school Survey Item % of each response category (e.g. 45% "Completely")

#### **MEASURE SCORES**

• Scores are calculated by aggregating the response items in that measure, giving more weight to those reponse items that are harder to agree with.

· Because schools are compared to other schools in the district, performance may be labeled "weak" despite having a majority of positive responses to individual items.




0-19 VERY WEAK

### **RESPONSE RATE**

#### My School's Response Rate 66%

- Results not reported for schools with a response rate less than 30%.
- Results not reported for subgroups of less than 10; however, subgroup responses are included in school's aggregate ("All") results.
- · Response rate estimated by dividing the school's April 2014 enrollment by total number of children parents report having at the school.

## **SURVEYED PARENT RACE**



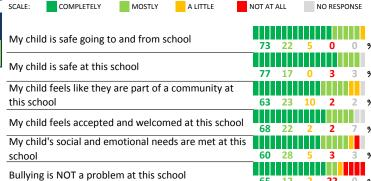
### SCHOOL RECOMMENDATION

My School's Average Score

8.5

## **SCHOOL SAFETY**

How much do you agree with the following statements about your child's school?



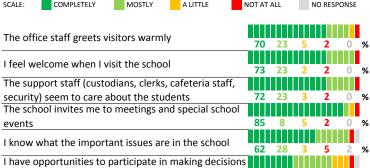
**SCHOOL COMMUNITY** 

My School's Score

79 **STRONG** 

43 33 15 7







EXCELLENT

My School's Score	76	STRONG
-------------------	----	--------

How would you rate the quality of the following facilities at your school?

SATISFACTORY

Your child's classroom						
	63	23	0	11_	2	%
Computer lab(s)						
Computer lab(s)	52	22	2	20	5	%
Library						
Library	45	18	5	23	8	%
Course						
Gym	43	33	2	18	3	%
Food services/nutritious meals						
	40	42	5	10	3	%
Overall cleanliness of the school						
	73	18	0	6	2	%

## PARENT-TEACHER PARTNERSHIP

that affect the whole school community

My School's Score	68	STRONG

How much do you garee with the following statements about your child's

How much do you agree with the following statements about your child's							
teacher?  SCALE: COMPLETELY MOSTLY A LITTLE	NOT AT	ALL	N	NO RESE	ONSE		Libr
The headbar(a) year aste was							Gyn
The teacher(s) respects me	77	22	0	2	0	%	Foo
The teacher(s) does his or her best to help my child							
learn	77	20	2	2	0	%	Ove
The teacher(s) always has my child's best interest in							Ove
mind	73	25	0	2	0	%	
I am comfortable sharing my concerns with this							ADD
teacher(s)	77	20	2	2	0	%	מטא
My child can learn a lot from this teacher(s)							
- Twy child carried in a lot from this teacher(s)	73	25	0	2	0	%	
My child will be more successful as an adult because							SCALE:
of this teacher(s)	62	33	3	2	0	%	
The teacher(s) let me know what they are working							I'm ha
on in class	57	25	7	12	0	%	oppor
The teacher(s) contacts me personally to discuss my							I feel l
child (strengths, weaknesses)	53	20	12	15	0	%	- 16611
The teacher(s) provides suggestions for how to							The ch
support my child in school	58	23	8	8	2	%	THE CI

## **ADDITIONAL ITEMS**

COMPLETELY

School ID - 400156

How much do you agree with the following statements?

NOT AT ALL

MOSTLY A LITTLE

MOSTEL METTEL	NOT ALL TIES ON SE
I'm happy with my child's summer learning opportunities.	45 40 7 3 5 %
I feel like grading practices in this school are fair	55 35 7 <b>2</b> 2 %
The children at this school respect the school staff	55 37 3 <b>2</b> 3 %

Network - Charter



Office of Accountability

November 2014

NO RESPONSE

DON'T KNOW/DNA NO RESPONSE